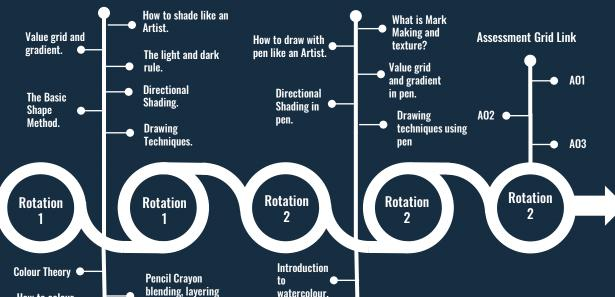


Why we think this is important for you: Learning Art and Design enriches the experience of studying while at school as well as preparing students for life after school. Art subjects encourage self-expression and creativity. It can also build confidence as well as a sense of individual identity.

What are the big ideas and concepts I will cover this year?

- How to create realistic drawings using pencil, focusing on value, gradient and directional shading.
- The purpose of Colour Theory and how it is such a relevant topic.
- How to colour like an artist.
- We will explore and experiment with materials professional artists use, such as watercolour and biro.
- We will research Artists and Art History, taking influence from their style and specific movements.
- We will grow in our resilience and confidence, by pushing ourselves out of comfort zones.

Food, Glorious Food (Art Research, Drawing, Colour Pencil, Mark Making and Painting)

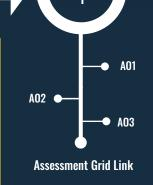


What am I learning about in Art and Design this year?

How can I explore this subject and topic more? BBC Bitesize Art, YouTube for tutorials, visit Art Galleries and Exhibitions!

Careers links:

Artist, Interior Designer, Graphic Designer, Architectural illustrator, Tattoo Artist, Make-Artist, Photographer, Film Maker/Editor, Animator, Video Game Design and many more!



Rotation

How to colour like an artist.

Pencil Crayon blending, layering and gradient.

Who is Sarah

colouring, blending analogous colours.

How do you

research an

Artist?

create an

Artist Copy?

How to refine
watercolour
paintings
using pencil
crayon.

Mixing colours and applying watercolour.

> LEARN FLOURISH CELEBRATE



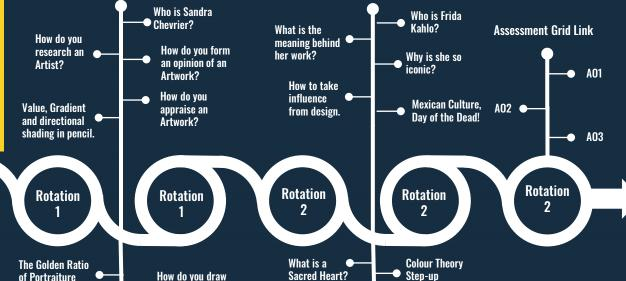
Why we think this is important for you: Learning Art and Design enriches the experience of studying while at school as well as preparing students for life after school. Art subjects encourage self-expression and creativity. It can also build confidence as well as a sense of individual identity.

What are the big ideas and concepts I will cover this year?

- How to create realistic drawings using pencil, focusing on value, gradient and directional shading.
- The purpose of Colour Theory and how it is such a relevant topic.
- How to colour like an artist.
- We will explore and experiment with materials professional artists use, such as watercolour and biro.
- We will research Artists and Art History, taking influence from their style and specific movements.
- We will grow in our resilience and confidence, by pushing ourselves out of comfort zones.

Super Portraits (Artist Research, Value, Analysis and Artist Copy)





What am I learning about in **Art and Design** this year?

How can I explore this subject and topic more? BBC Bitesize Art. YouTube for tutorials, visit Art Galleries and Exhibitions!

Careers links:

Artist, Interior Designer, Graphic Designer, Architectural illustrator. Tattoo Artist. Make-Artist, Photographer, Film Maker/Editor, Animator, Video Game Design and many more!

A01 A03 •

Rotation

How do you draw Noses. Ears and Mouths?

Artist Copy?

What is the **Assessment Grid Link** purpose of an

How do you draw a realistic eye?

How do you refine a drawing?

How do you create an **Artist Copy?**

Mixing and applying • watercolour

Colour pencil blending, burnishing and lavering.

How to refine watercolour paintings using pencil crayon.

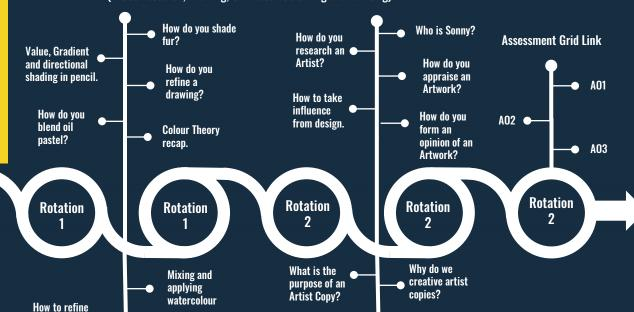


Why we think this is important for you: Learning Art and Design enriches the experience of studying while at school as well as preparing students for life after school. Art subjects encourage self-expression and creativity. It can also build confidence as well as a sense of individual identity.

What are the big ideas and concepts I will cover this year?

- How to create realistic drawings using pencil, focusing on value, gradient and directional shading.
- The purpose of Colour Theory and how it is such a relevant topic.
- How to colour like an artist.
- We will explore and experiment with materials professional artists use, such as watercolour and biro.
- We will research Artists and Art History, taking influence from their style and specific movements.
- We will grow in our resilience and confidence, by pushing ourselves out of comfort zones.

Endangered Animals (Artist Research, Drawing, Oil Pastel. Colouring and Painting)



What am I learning about in **Art and Design** this year?

How can I explore this subject and topic more? BBC Bitesize Art. YouTube for tutorials, visit Art Galleries and

Careers links:

Exhibitions!

Artist, Interior Designer, Graphic Designer, Architectural illustrator. Tattoo Artist. Make-Artist, Photographer, Film Maker/Editor, Animator, Video Game Design and many more!

A02 A03 • Assessment Grid Link

Rotation

watercolour paintings using pencil crayon.

Value, Gradient and directional shading in white on black paper.

Colour pencil blending, burnishing

do it?

and layering.

Reverse Value drawings, how do you How do you take influence from and

Artists style?

Why do we work in the style of an Artist?

What is an

Response?

Artist

LEARN